

PP&J and PW&T Joint Committee Update

Dane County Jail Consolidation

South Tower Addition & Public Safety Building Renovation

November 17, 2020 I DCPW Project #318003

Meeting Agenda

- » Introductions
- » Project Goals
- » Population Forecasts
- » Design Activity
- » Updated Design
- » Space Alternatives
- » Next Steps
- » Questions



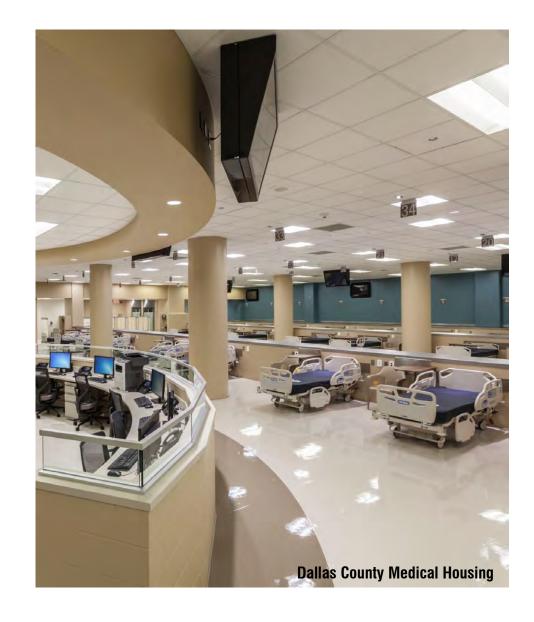
Meeting Agenda

- » Introductions
- » Project Goals
- » Population Forecasts
- » Design Activity
- » Updated Design
- » Space Alternatives
- » Next Steps
- » Questions



Project Goals

One Consolidated Facility Replace outdated cell blocks in CCB, provide a downtown location, replace the Ferris Center, Improve staffing efficiency and reduce operational costs	
Appropriate medical/mental health	/
Visitation at the housing units	/
More Programming / Multi-purpose space	/
Minimize impact during construction	/
Reduce solitary confinement	/
Reduce total number of beds	/



One Consolidated Facility

VACATE

Area: 29,200 SF

PUBLIC SAFETY BUILDING CITY COUNTY BUILDING **RENOVATE** VACATE Area: 65,000 SF Area: 81,000 SF **SOUTH TOWER ADDITION** HUBER/FERRIS CENTER

Mead & Hunt | Potter Lawson | HDR | Gilbane

BUILD

Area: 200,000 SF

Replace Outdated Cell Blocks in the CCB



Existing CCB Cell Blocks





Proposed South Tower

Appropriate Medical Spaces



Existing medical housing



Medical intake



Acute Medical Housing Unit

Appropriate Mental Health Spaces



Existing mental health housing






Mental Health Housing Unit

Eliminate / Greatly Reduce Solitary Confinement



Current CCB Cells





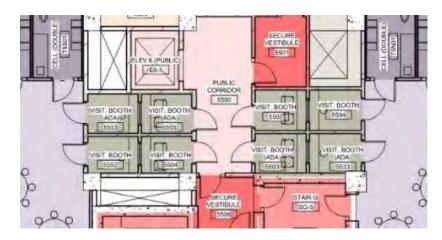
Male Mental Health Housing Unit

Visitation at Housing Units



CCB Visitation



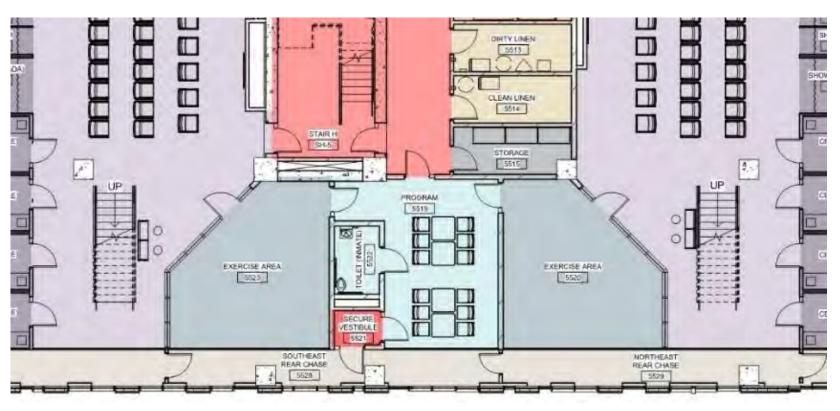




Provide Multi-Purpose / Program Spaces



Current CCB indoor recreation




Proposed South Tower Program / Exercise

Reduce Total Number of Beds

Based on Population, Appropriate Bed Types, and Classification





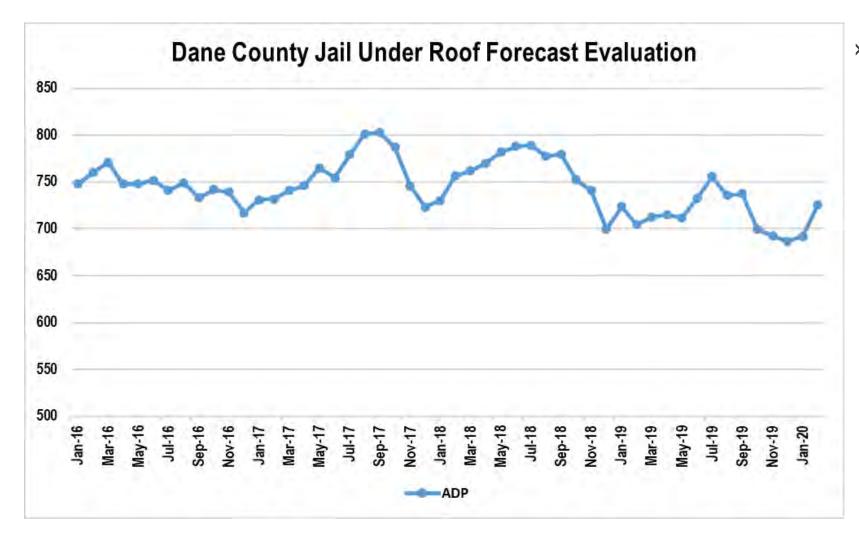
Meeting Agenda

- » Introductions
- » Project Goals
- » Population Forecasts
- » Design Activity
- » Updated Design
- » Space Alternatives
- » Next Steps
- » Questions

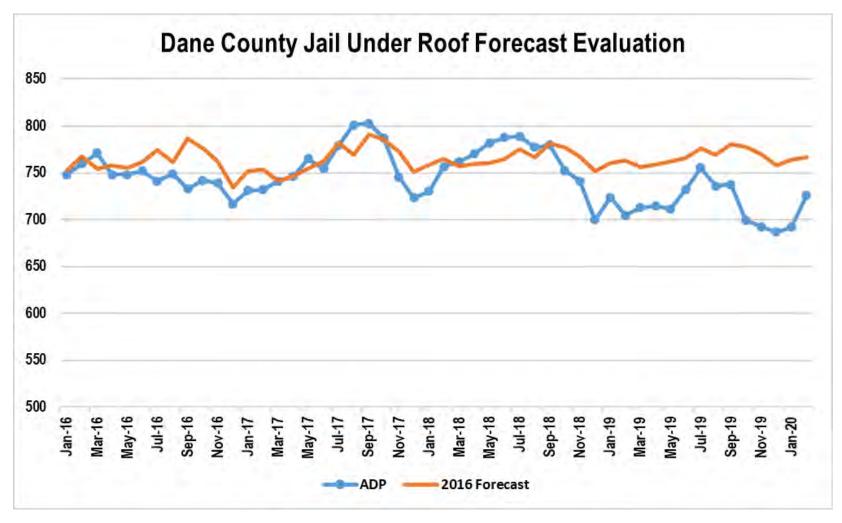


Updated Dane County Jail Population Forecast

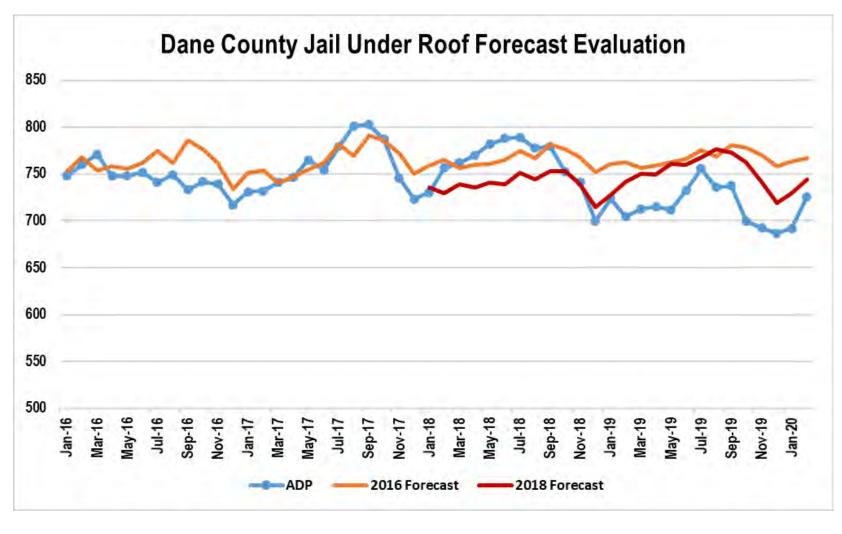
- Review/Evaluate 2016 & 2018 Forecasts
- Update on Population Dynamics
- Evaluation of COVID-19 Impact
- New Forecast Model Results
- Conclusions



The Average Daily Population (ADP) of the jail is presented between 2016 & February 2020

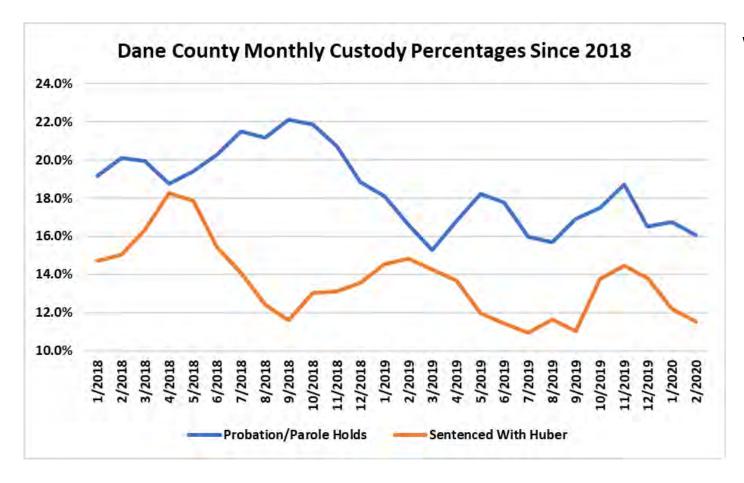


» 2016 Forecast on average missed actual population by 2.7%



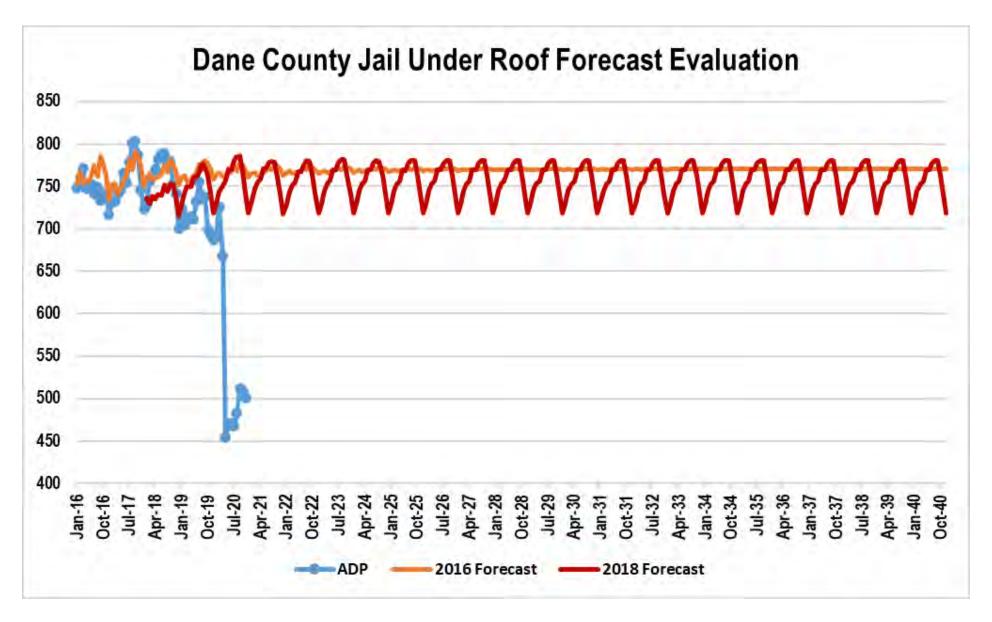
- 2016 Forecast on average missed actual population by 2.7%
- » 2018 Forecast missed actual population by 3.8% on average monthly basis, but overall missed by 0.4%
- However, for 2019, it missed by 4.8%

- 2 Consistent Themes:
 - All forecasts are only as good as what is known when the forecast was built
 - All jail populations are driven by bookings and average length of stay
- 2019 population decreased by 5.7% to the lowest level in the last decade
- Bookings in 2019 *increased* 6.8%
- Average Length of Stay decreased 1% to the lowest level in the data



What happened?

- Probation/Parole population decreased by 22.5%
- Sentenced With Huber population decreased by 17.6%
- These are generally 2 of the biggest custody segments



COVID-19 & Jail Population

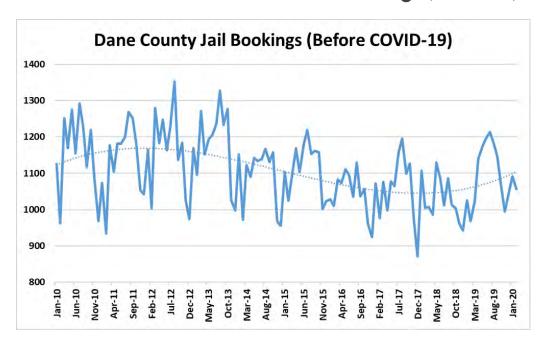
- From end of March until last week, ADP is down 33.1% from same period in 2019
- Bookings into the jail are down 44%
- Mean Average Length of Stay actually increased 5.6% but the median went from 4 days to 3 days
- Criminal Justice System has responded very well to the pandemic with several strategies
- Recognizance/Signature Bond Releases and Bail Releases significantly increased
- Analyzed repeat bookings, comparing the above time period:
 - 2019 = 6,203 people booked with 1,392 being rearrested by November 10^{th} (22.4%)
 - 2020 = 4,688 people booked with 582 being rearrested by November 10th (12.4%)
 - 2 individuals arrested 14 times each this year, both with multiple violent felonies

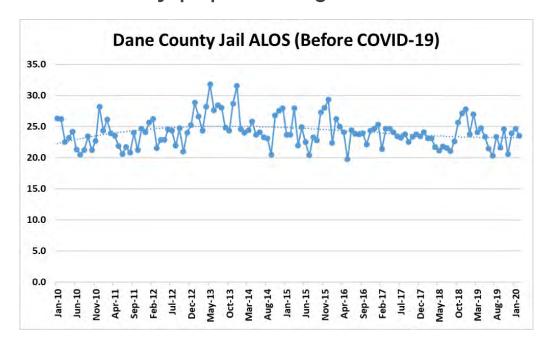
COVID-19 & Jail Population

- Analysis of most serious charge of each inmate in the population:
 - Reductions in non-violent and non-sex offense categories
 - Pre-COVID, violent felons comprised 24.5% of the population; post-COVID = 32%
 - Felony Supervision Violations were 14.6% of the population; now = 10.5%
 - DUI was 11%, now = 7.2%
 - Bookings for violent felonies, weapons felonies, felony sex offenses & burglaries have all increased
 - Felony ALOS increased 3.4%; Misdemeanor ALOS decreased 23.4%
- Analysis of case status of each inmate in the population:
 - Probation/Parole down 43%
 - Sentenced With Huber down 54%
 - Pretrial down nearly 20%
 - State Prisoner Intransits are one of the few areas of increase

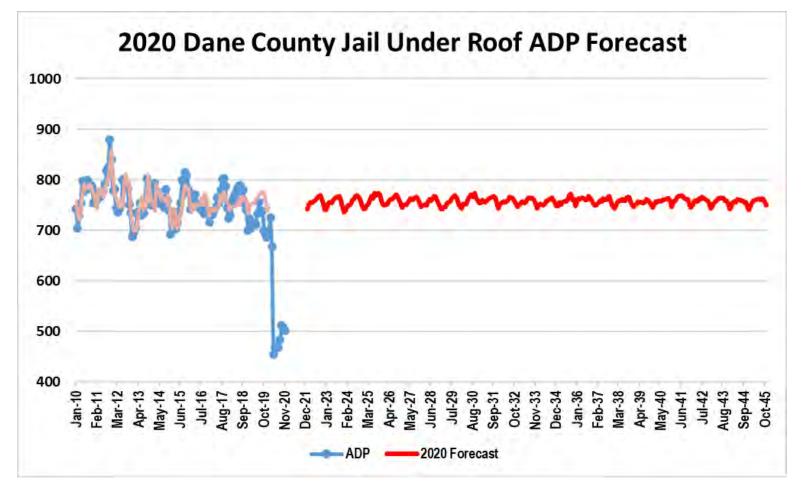
2020 Population Forecast

- Assumes that the system changes experienced in 2019 are permanent
- Assumes that the pandemic will largely be under control at the start of 2022
- Does not assume that the changes in arrest and detention patterns during the pandemic are permanent
- Forecast is based on bookings, ALOS, and Dane County population growth





2020 Population Forecast



- Forecast is fairly similar to previous forecasts (slightly lower)
- 2045 ADP = 763
- County population growth will drive bookings growth
- Continued efficient system practices keep jail growth stable
- Note the forecast does not detail the post-pandemic population return
- Expect actual ADP to be +/- 5% of this forecast, barring something exceptional happening (like a pandemic)

Translating 2020 Population Forecast Into Beds

- The forecast average daily population of 763 is an average
- To determine the number of needed beds in a facility, must factor in 2 key considerations:
 - Jail populations fluctuate by season, day, and hour (peaking factor)
 - To maintain a safe and secure facility, capacity must be available to house certain populations separately from each other (classification factor)
- Our analysis largely confirms the prior peaking and classification factors from prior studies
- The peaking factor is 12.7%
- The classification factor is 6.6%

Translating 2020 Population Forecast Into Beds

Therefore, the bed need is consistent with previous forecast guidance:

Month	Base Projection	With 12.7% Peaking	With 6.6% Classification	Final Bed Need
Jul-25	774	98	51	923
Jul-29	764	97	50	911
Jul-33	765	97	50	912
Jul-37	760	97	50	907
Jul-41	766	97	51	914
Jul-45	763	97	50	910

Conclusions

- The permanency of the system changes due to the pandemic is difficult to assess due to many moving pieces across a wide variety of stakeholders
- Key consideration is the level of risk the community is willing to tolerate
- No clear indication that anything but a return to pre-pandemic practices will occur
- Facility to be designed for 922 bed count

Meeting Agenda

- » Introductions
- » Project Goals
- » Population Forecasts
- » Design Activity
- » Updated Design
- » Space Alternatives
- » Next Steps
- » Questions



Design Activity

- Completed Design Development Phase in May
- Revised Design to Reduce Project Cost from June to October
- Project is within the budget established by the County
- Goal = start Construction Documents in December June 2021
- Courthouse Electrical Service Vault Relocation Construction started in October

Meeting Agenda

- Introductions
- » Project Goals
- » Population Forecasts
- » Design Activity
- » Updated Design
- » Space Alternatives
- » Next Steps
- » Questions



View from Wilson Street



South Façade - Side by Side Comparison with 1 Less Floor



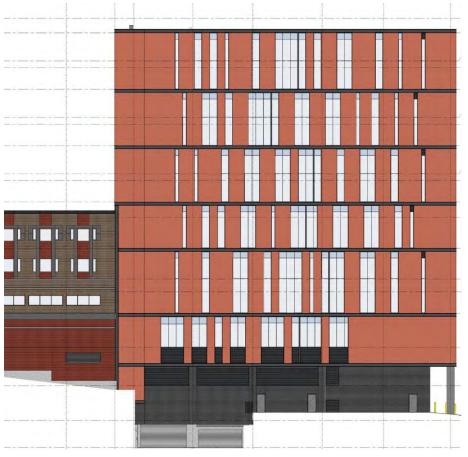


Mead & Hunt | Potter Lawson | HDR | Gilbane

Building Elevations



North Elevation – W. Doty Street



West Elevation (East Elevation Similar)

Street View on W. Wilson St.





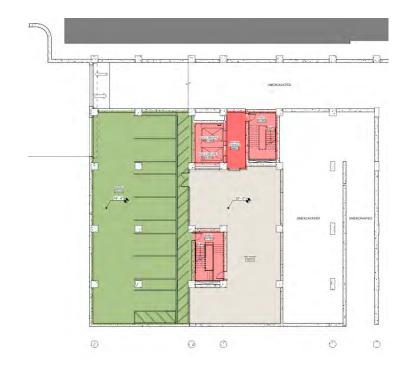
View from John Nolen Drive



Sub-Basement and Sub-Basement 2 Floor Levels



- Reduced size of sub-basement mechanical level and put loading dock ramp on grade
- PSB renovations bid as add alternates –
 Secure Inmate Transportation



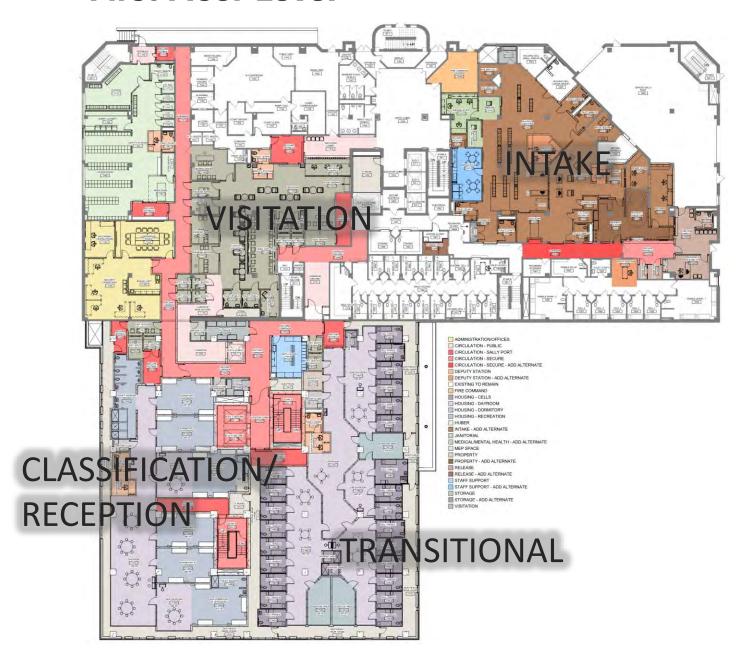
Sub-Basement 2

Basement Floor Level



- No revisions from previous Design Development plans
- PSB renovations bid as Add Alternates – Intake/Booking & Inmate Property Storage/Jail Storage

First Floor Level



- No revisions from previous Design Development drawings
- PSB renovations bid as Add Alternates – Intake/Booking

NATURE IMAGE EXAMPLE **Visitation Finishes** WOOD **EFFECT WALL PANEL CEILING PLANK** VINYL PLANK **FLOOR PAINT** CMU ACCENT WALLS **CARPET LOBBY TILE**

Visitation



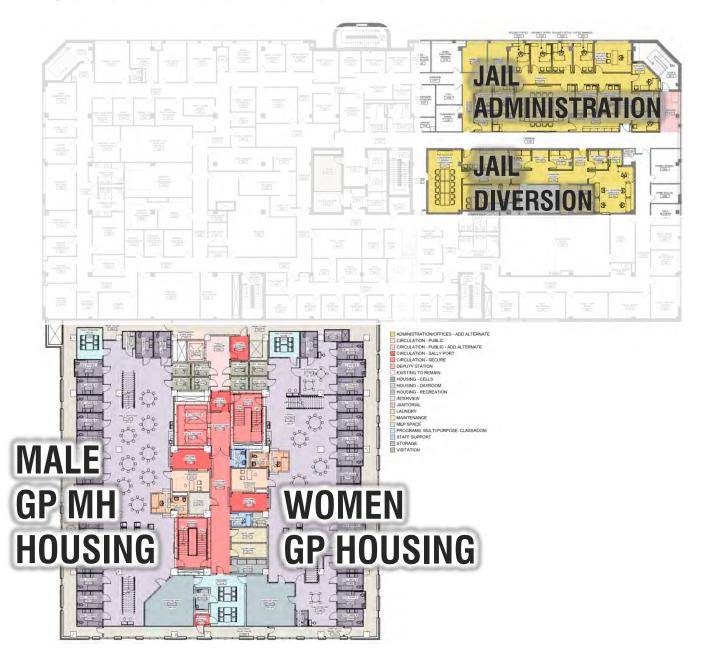
Visitation



Visitation



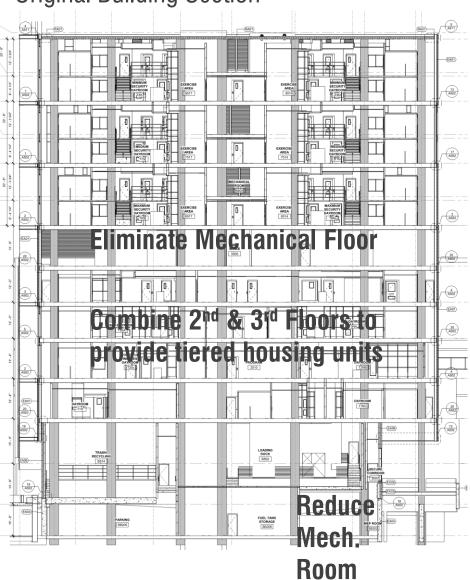
Second Floor Level



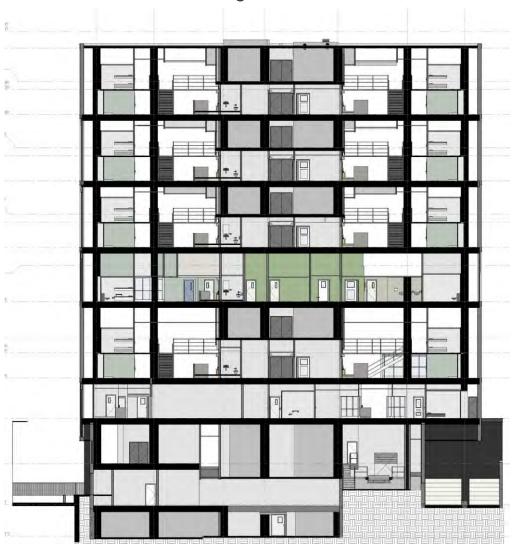
- Combined Second and Third Floors to provide Tiered Housing
- Located Youthful Inmate Housing to existing PSB Third Floor
- PSB renovations bid as Add Alternates – Jail Administration and Jail Diversion Offices

Building Section Comparison

Original Building Section



Revised Building Section



Typical Tiered Housing Dayroom



Linear vs Direct Supervision

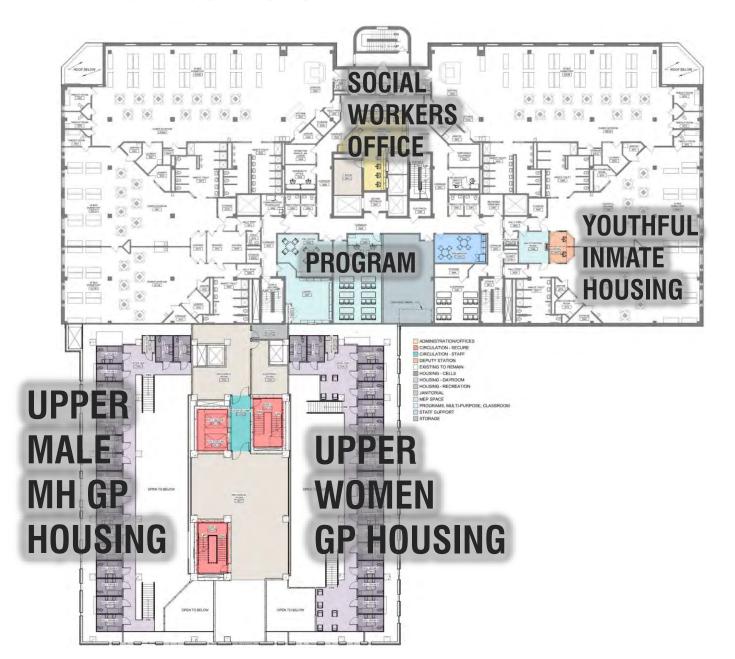


Existing Linear in CCB



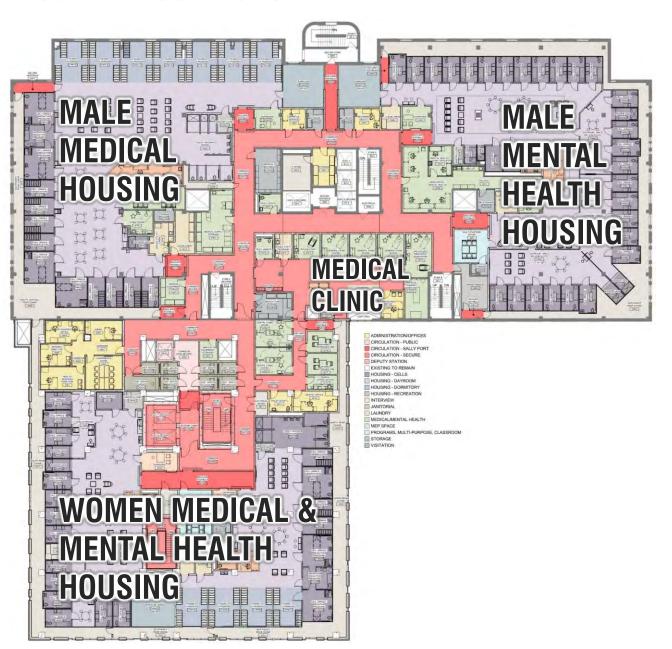
Proposed Direct Supervision

Third Floor Level



- Combined Second and Third Floors to provide Tiered Housing
- Located Youthful Inmate Housing to existing PSB Third Floor
- PSB renovations bid as Add Alternates – Social Workers Offices

Fourth Floor Level



- No revisions from previous Design Development plans
- 20% of the beds dedicated to Medical and Mental Health
 - Medical Beds 61
 - Mental Health Beds 121


Medical Housing Dayroom



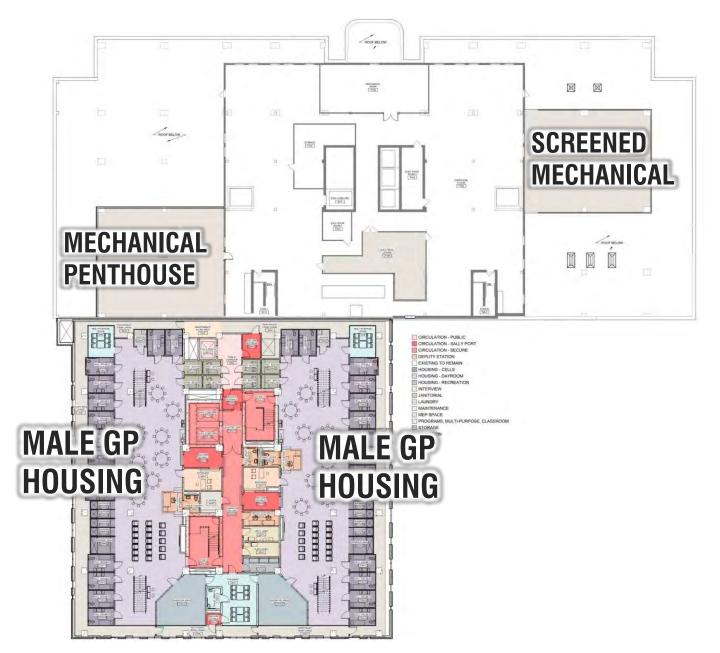
Mental Health Housing Dayroom



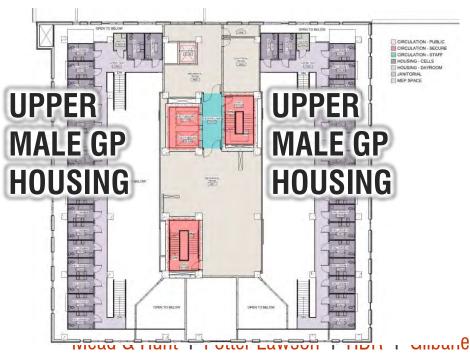
4th Floor Male Acute Medical Virtual Walk Through



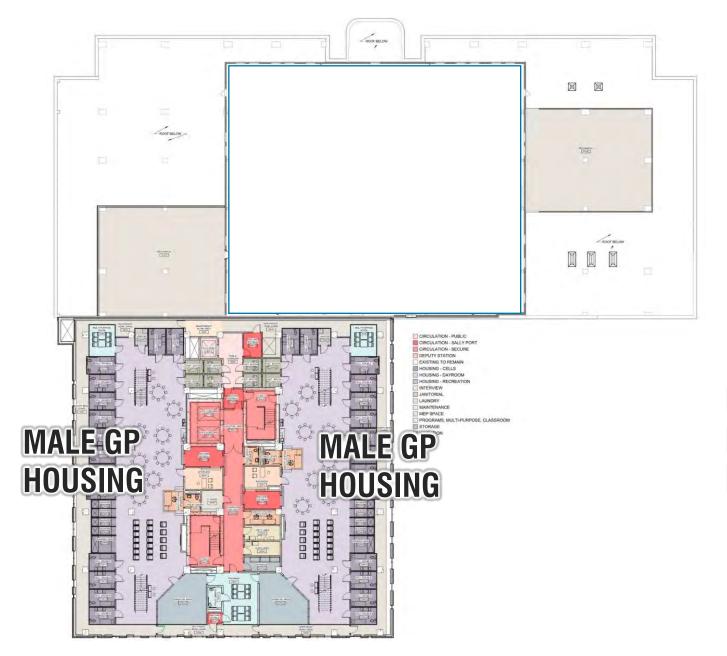
Fifth Floor and Fifth Mechanical Floor Level



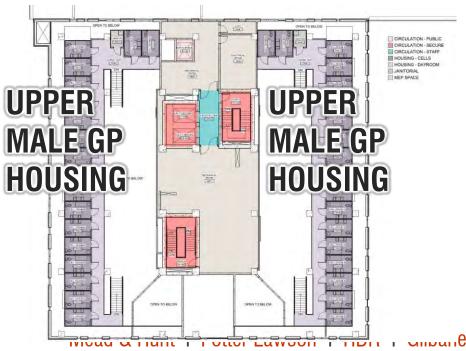
- Relocated Fifth Floor Mechanical Room and Dispersed Mechanical Areas Throughout Building
- Moved Sixth Floor Housing to Fifth Floor



Sixth Floor & Sixth Mechanical Floor Level



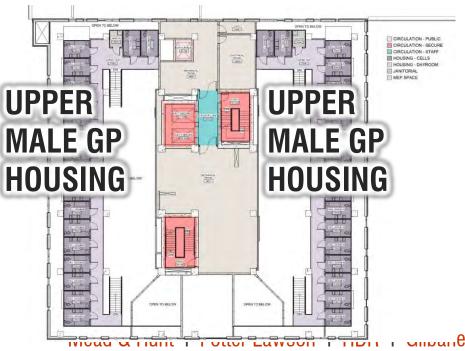
 Moved Seventh Floor Housing to Sixth Floor



Seventh Floor & Seventh Mechanical Floor Level



 Moved Eighth Floor Housing to Seventh Floor




Housing Unit Finishes



Housing Dayroom



Housing Dayroom



Meeting Agenda

- » Introductions
- » Project Goals
- » Population Forecasts
- » Design Activity
- » Updated Design
- » Space Alternatives
- » Next Steps
- » Questions



Space Alternatives - Inmate Population Decline

Design Options for Converting Housing Pods 3A and 3K (approximately 5,000 SF each) for different functions:

- Program Space
- Community / Industry Training
- Medication Assisted Treatment (MAT)

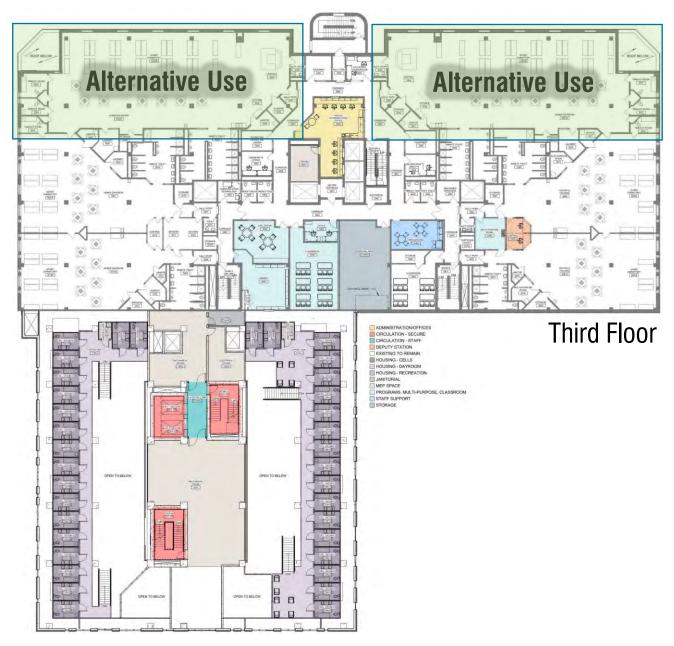






Mead & Hunt | Potter Lawson | HDR | Gilbane

Space Alternatives



 Location of Housing Units 3A and 3K for Alternative Use Space

Program Space Options

- Education / Computer Science
- Literacy
- Yoga / Health and Wellness
- Art / Music



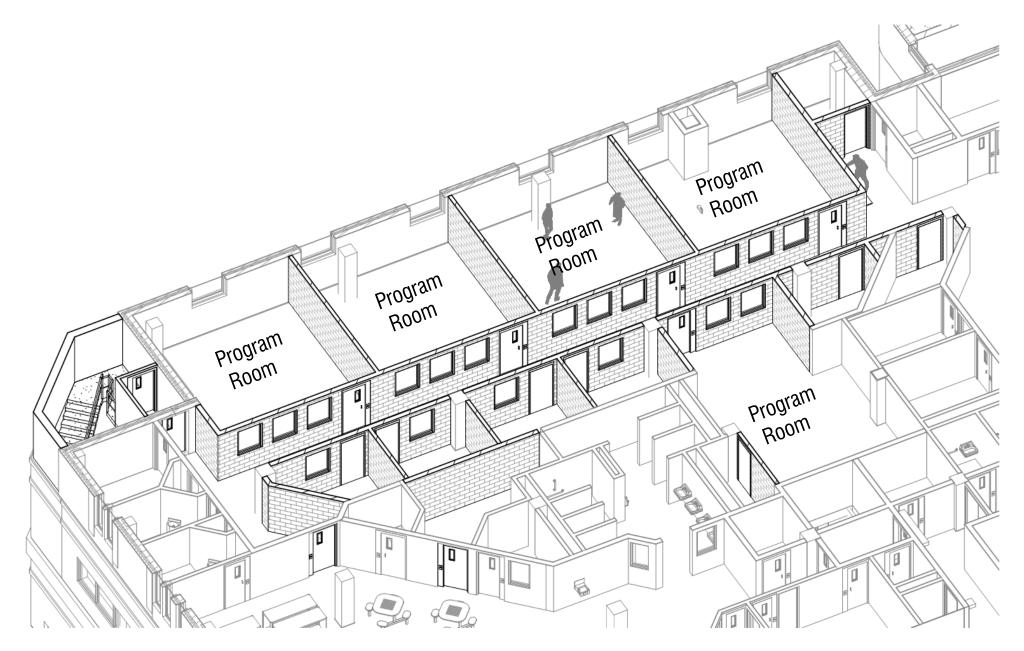


Mead & Hunt | Potter Lawson | HDR | Gilbane

Focus on Education / Positive Experiences



Space Alternatives – Program Space



Potential Community / Industry Options

- Vocational Education
- Urban Farming
- Food Service
- Laundry

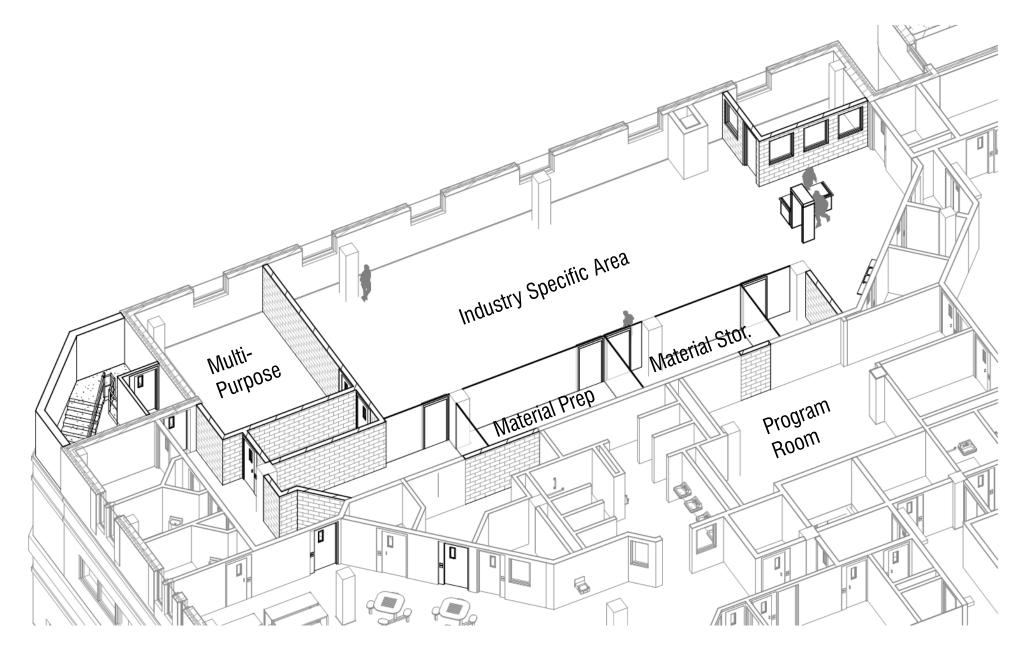









Potential Community / Industry Program Space



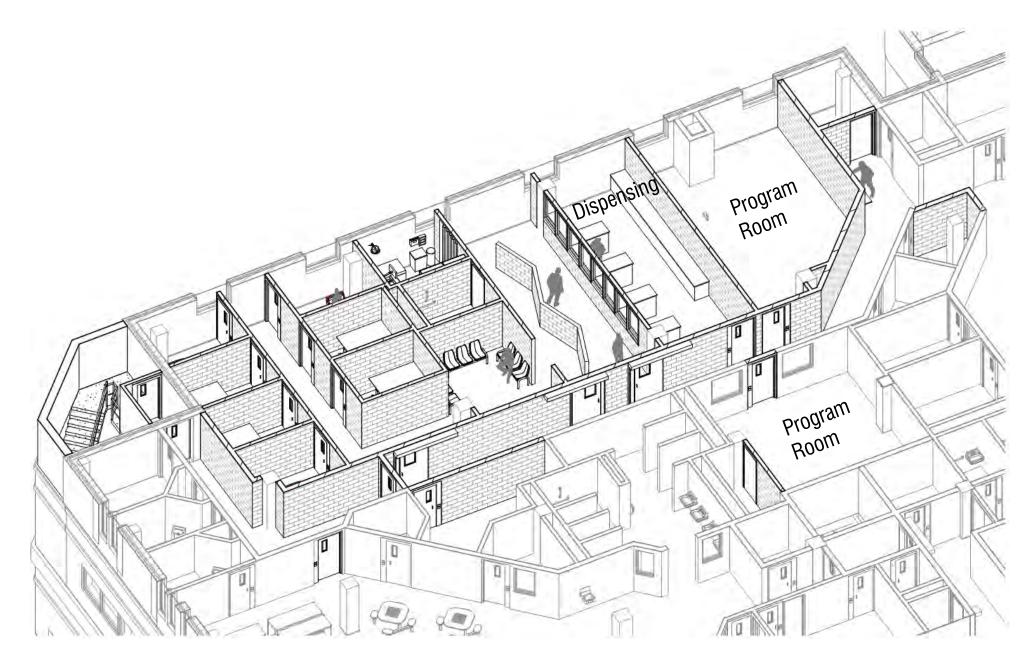
Medication-Assisted Treatment Program (MAT)

- Medication, in combination with counselling and behavioral therapies provide "whole patient" treatment
- For people struggling with addiction, MAT can help sustain recovery
 - Medication helps normalize brain chemistry, block effects of alcohol and opioids, and relieves physiological cravings.
 - Ultimate goal of MAT full recovery including the ability to live a self-directed life.





Medication Assisted Treatment (MAT)



Meeting Agenda

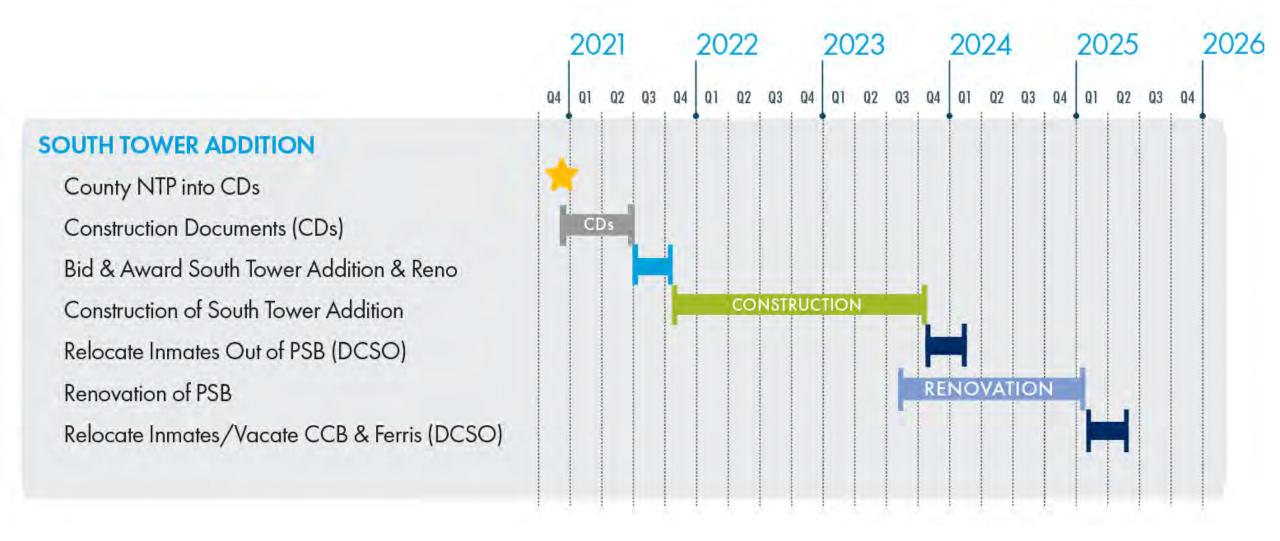
- » Introductions
- » Project Goals
- » Population Forecasts
- » Design Activity
- » Updated Design
- » Space Alternatives
- » Next Steps
- » Questions



Next Design Steps 2020 - 2021


November	County Notice to Proceed to Start CD's
Dec to June	Complete Construction Documents for Bidding & Complete City Approval Process
July to Oct	Contractor Bid & Award Jail Consolidation Project
3Q 2021	Complete Construction/Relocation of Courthouse Site Electrical Service Vault
November	Start South Tower Construction

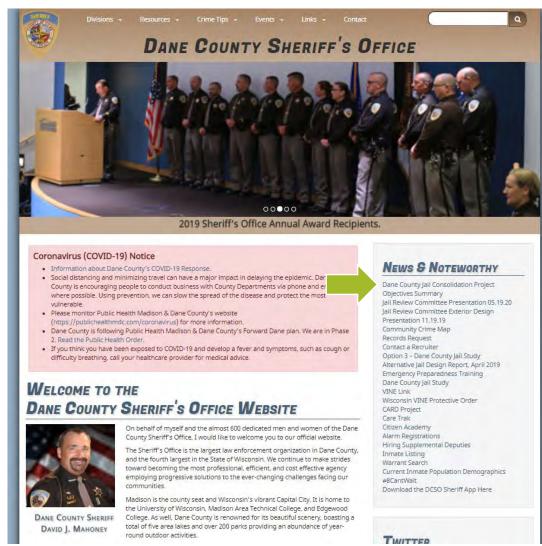
Updated Project Schedule



For more information...

https://danesheriff.com/documents/pdf/DCJ-Consolidation---Project-Objectives-Summary.pdf





Dane County's Goal

Provide a safe, secure and humane environment for those committed to custody thru fair treatment, respect, and dignity.

"The goal of the jail is to return people to the community after their incarceration in a better condition than when they came to the jail".

-Dane County Sheriff Dave Mahoney

Questions?



One Consolidated Facility	
Replace outdated cell blocks in CCB, provide a downtown location, replace the Ferris Center, Improve staffing efficiency and reduce operational costs	
Appropriate medical/mental health	V
Visitation at the housing units	/
More Programming / Multi-purpose space	/
Minimize impact during construction	/
Reduce solitary confinement	/
Reduce total number of beds	/

